
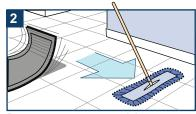


Provided by:





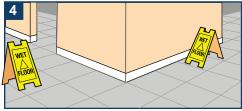
Gather equipment.



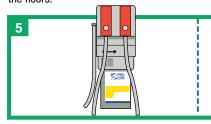
Remove entrance mats and dust mop the floors.



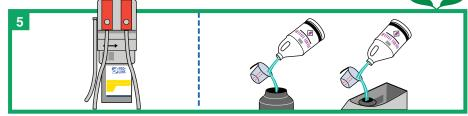
Wear proper personal protective equipment.



Place wet floor signs at all entranceways.

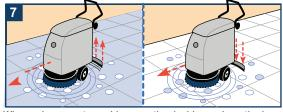


Mix the cleaning solution properly.

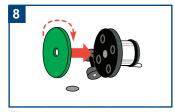




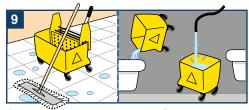
When rotary scrubbing, apply the cleaning solution liberally on the floor. Allow 5 - 10 minutes dwell time. Use a clean green or blue pad.



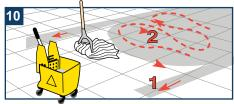
When using an autoscrubber, use the double scrub method with a green or blue pad: autoscrub without the vacuum on, then autoscrub with the vacuum on and the solution turned off.



Flip or change the pad as needed.



Damp mop rinse with clean water. Change the water frequently.



After the floor is dry, apply 2-3 coats of finish.

Green Cleaning Tips

- Top Scrubbing on a regular basis will reduce the number of times stripping will be required.
- Use the proper chemical mixture.

Great Western Supply Company

116 East 53rd Street Davenport, IA 52806

563-445-6644

Fax: 563-445-6654

www.greatwesternsupply.com



Pro-Link, Inc.

Telephone: 800-74-LINKS

www.prolinkhq.com